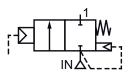
# Rightangled diaphragm valve system Range VR-DN 25 AL

Operating instructions




## Funktion

The VR-DN 25 AL range from the CleaningLine series is a 2/2-way rightangled diaphragm valve featuring a Power Reflex diaphragm. The valve body is made from aluminium and is designed with a 1 inch internal thread for the input side and a 1 inch internal thread for the output side. The diaphragm cover is designed with a solenoid valve for the electrical control or with a internal 1/8" thread for the pneumatic control.







### Installation

Products and components from the CleaningLine series may only be used and operated within their indicated specifications. Before installing the valve bonnet, the compressed air system has to be cleaned inside and the pressure connection must be isolated from the pressure. Users are not allowed to perform any modifications on the valve bonnets.

These valves can be fitted in any position. For the flow direction and the piping connections see the dimensioned drawing. All commercial fittings with a straight 1 inch external thread can be used for all pipe connections.

#### Attention !



- Always use suited tools for the installation of these valves wrench A/F 42.
- To prevent any damage to the valve body, only pipe connections with straight threads may be used. The maximum tightening torque for the connections is 12 Nm
  - For a gas-tight connection of the valves, the pipe connections must be sealed using suitable sealing material. Make sure that no sealing material comes into the pipes or valve body.
  - Any reduction in the piping will result in performance losses and may impair the function.
  - For a reliable function of the valves, protect the pressurised parts against soiling.
  - All pipe connections must be installed in line and at right angles and they must not transfer any stresses onto the valve.
  - These valves are not allowed to be used as structural element and must always be operated within the admissible operating pressure range.

## Commissioning

The correct installation, especially compliance with the warning notices, should be verified before applying pressure to the valves. The pressure applied may not be higher than the max. operating pressure of the valves.

#### Attention !



The valves open suddenly across the full cross-section within 30-40 ms. Medium escaping under pressure may cause injuries.

Noise emission strongly depends on the application, fitting situation and the pilot pressure of the valves. The exact determination of the noise level is therefore possible only by the manufacturer of the final product.

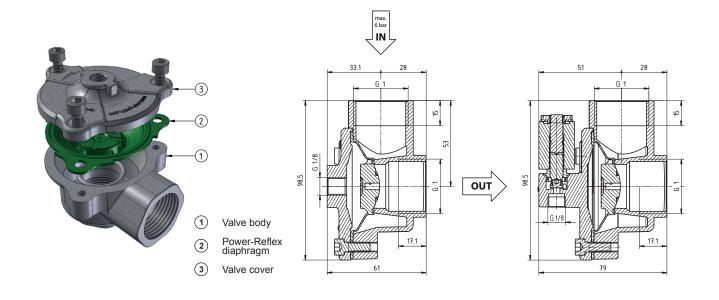
# Service

Service of pressurised structures and fittings depends largely on the operating conditions and should be performed at regular intervals. Flawless function must be verified and a visual check for wear and leaks performed during service. Spare parts are available for all products of RECO's CleaningLine series. The screws of the valve cover must be loosened and the parts removed to replace the diaphragm or perform service tasks. The order for dismantling and assembling the valves is shown on the explosion drawing (see below).

## Attention !

- Work on the diaphragm valve may be performed only while depressurised.
- The diaphragm must be inserted into the valve body with the pressure plate facing down.
- The valve cover must enclose the diaphragm from all three sides.
- First start all 3 valve cover screws.
- Then tighten the screws one after the other uniformly in several steps with a max. torque of 5 Nm. If the screws are screwed down unevenly, the diaphragm may jump out of the groove of the valve bonnet, the bonnet may be damaged and the function of the diaphragm compromised.





# Item numbers / Technical data

Product Product No.	<b>VR-DN 25 AL 1/8</b> 70100076	
Raw gas temperature	-20 +100°C	
Ambient temperature	-20°C +85°C	
Purge gas temperature	-20°C +85°C	
Control connection	Internal thread G 1/8 inch	
Valve type	2/2-way valve	
Pressure range	1,5 bar 6 bar	
Size	DN25	
Installation connections	Internal thread DN25 G1 / Internal thread DN25 G1	
Medium	Compressed air of the quality class 2 (ISO 8573)	
Material	Aluminium	

Product Product No.	VR-DN 25 AL- 24VDC 70100056	VR-DN 25 AL- 24VDC HT PLUS 70100070	VR-DN 25 AL- 24VDC ATEX 70100057	VR-DN 25 AL- 24VDC ATEX HT PLUS 70100071	VR-DN 25- 24VDC UL 70100058	VR-DN 25 AL- 24VDC UL HT PLUS 70100072
Raw gas temperature	-20 +100°C	-40 +140°C	-20 +100°C	-40 +140°C	-20 +100°C	-40 +140°C
Ambient temperature	-20°C +85°C	-40 +85°C	-20°C +85°C	-40 +85°C	-20°C +85°C	-40 +85°C
Purge gas temperature	-20°C +85°C	-40 +85°C	-20°C +85°C	-40 +85°C	-20°C +85°C	-40 +85°C
ATEX approval	_	_	√	√	_	_
UL approval	_	_	_	_	√	√
Control connection	Solenoid valve 24VDC / 22 W / duty cycle 10%					
Valve type	2/2-way valve					
Pressure range	1,5 bar 6 bar					
Size	DN 25					
Installation connections	Internal thread DN25 G1 / Internal thread DN25 G1					
Medium	Compressed air of the quality class 2 (ISO 8573)					
Material	Aluminium					

Product Product No.	VR-DN 25 AL- 230VAC 70100045	VR-DN 25 AL- 230VAC HT PLUS 70100066	VR-DN 25 AL- 230VAC ATEX 70100053	VR-DN 25 AL- 230VAC ATEX HT PLUS 70100067	VR-DN 25- 230VAC UL 70100054	VR-DN 25 AL- 230VAC UL HT PLUS 70100068
Product No.	70100045	70100066	70100053	70100067	70100054	70100068
Raw gas temperature	-20 +100°C	-40 +140°C	-20 +100°C	-40 +140°C	-20 +100°C	-40 +140°C
Ambient temperature	-20°C +85°C	-40 +85°C	-20°C +85°C	-40 +85°C	-20°C +85°C	-40 +85°C
Purge gas temperature	-20°C +85°C	-40 +85°C	-20°C +85°C	-40 +85°C	-20°C +85°C	-40 +85°C
ATEX approval	-	_	✓	✓	_	_
UL approval	-	_	_	-	~	✓
Control connection	Solenoid valve 230 VAC / 23 VA / duty cycle 10%					
Valve type	2/2-way valve					
Pressure range	1,5 bar 6 bar					
Size	DN 25					
Installation connections	Internal thread DN25 G1 / Internal thread DN25 G1					
Medium	Compressed air of the quality class 2 (ISO 8573)					
Material	Aluminium					

Product No.	VR-DN 25 AL- 120VAC UL 70100055	VR-DN 25 AL- 120VAC UL HT PLUS 70100069			
Raw gas temperature	-20 +100°C	-40 +140°C			
Ambient temperature	-20°C +85°C	-40 +85°C			
Purge gas temperature	-20°C +85°C	-40 +85°C			
ATEX approval	_	_			
UL approval	√	✓			
Control connection	Solenoid valve 120 VAC / 23 VA / duty cycle 10%				
Valve type	2/2-way valve				
Pressure range	1,5 bar 6 bar				
Size	DN 25				
Installation connections	Internal thread DN25 G1 / Internal thread DN25 G1				
Medium	Compressed air of the quality class 2 (ISO 8573)				
Material	Aluminium				

The staff of RECO GmbH will be glad to answer any questions or provide additional information about the product, operation or service.

#### Disclaimer

The contents of this documentation have been verified for correctness and completeness. Nevertheless, errors can not be excluded so that we cannot guarantee the correctness of this information. Subject to alterations at any time.

RECO Gesellschaft für Industriefilterregelung mbH Mail info@reco-gmbh.com Web www.reco-gmbh.com

RDN 10000979 Revision 05.2019